PMEX UPDATE





WTI





	SELL	
Entry	Stoploss	Take Profit
85.58 - 85.08	86.32	84 - 82.48

The scrip is trading above its 50DMA. The RSI resides at 53.

To Train 100 to	GOLD		BUY				
	GOLD	RISK	Entry	Stoploss	Take Profit		
	1,840.95	0.34%	1835 - 1838	1,827.3	1848 - 1852		

Gold is currently low in the curve from where it can bounce back, if bullish momentum starts to develop then gold will rally steeply.

DREDIT	DI ATINI	LINA A	BUY				
PLATINUM	PLATINUM RISK		Entry	Stoploss	Take Profit		
090000	876.2	0.37%	874.76 - 876.12	872.64	884.36 - 890.56		


The scrip is trading below its 50DMA. The RSI resides at 36

	COPPER	RISK	SELL			
臺	COPPER		Entry	Stoploss	Take Profit	
	3.59	0.14%	3.6091 - 3.5999	3.64	3.566 - 3.5488	

The scrip is trading below its 50DMA. The RSI resides at 35

DOW	613110	SELL				
S DOW		Entry	Stoploss	Take Profit		
33,315	-0.03%	33470 - 33401	33,610	33151 - 32901		

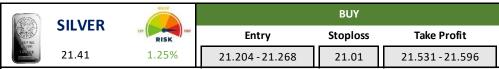
DOW is anticipated to further fall as the 4H trendline is still intact. The trade will become uncertain once the 4H trendline is removed.




The scrip is trading above its 50DMA. The RSI resides at 48.

4	GAS	WE DIE DE	BUY				
	GAS	RISK	Entry	Stoploss	Take Profit		
	3.01	0.77%	2.966 - 2.979	2.92	3.053 - 3.103		


The scrip is trading above its 50DMA. The RSI resides at 63



Silver is currently low in the curve from where it can bounce back, if bullish momentum starts to develop then Silver will rally steeply.



Cotton is currently range bound around its 4H 50MA, its better to wait and let the price set a clear trend before executing the trade



S&P is anticipated to further fall as the 4H trendline is still intact. The trade will become uncertain once the 4H trendline is removed.

^{*} The risk meter is the graphical representation of the probability of the success of the trading signal.

PMEX UPDATE





9000	USD-JPY	HILLS	SELL				
	ו אנ-ענט	RISK	Entry	Stoploss	Take Profit		
	148.56	-0.37%	148.81 - 148.73	149.31	148.28 - 148.09		

SELL EUR-USD Entry Stoploss Take Profit 1.0524 0.20% 1.056 - 1.0542 1.0589 1.0498 - 1.0476 The scrip is trading above its 50DMA. The RSI resides at 36.

	GBP-USD	013/00	SELL				
		RISK	Entry	Stoploss	Take Profit		
	1.2159	0.26%	1.2189 - 1.2169	1.2228	1.2127 - 1.2077		

The scrip is trading above its 50DMA. The RSI resides at 33.

The scrip is trading above its 50DMA. The RSI resides at 56.

Major Headlines

gains

previous session's big losses after an OPEC+ panel maintained oil output cuts to keep supply tight, though an uncertain demand outlook capped gains. Brent crude oil futures were 63 Texas Intermediate crude (WTI) rose 49 cents to. see more...

retreating

Gold's most-active futures contract on New York's Comex, The USD/JPY pair comes under some renewed selling pressure December, settled down \$6.70, or 0.4%, at \$1,834.80 an ounce. The benchmark gold futures contract lost 3.1% last week for its biggest weekly decline since the end of see more...

storm calms

Oil prices inched up on Thursday, clawing back some of the The Dow closed higher to snap a three-day losing streak on Wednesday as data showing the pace of private job growth slowed to a 32-month low eased fears somewhat that the Federal Reserve may not need to hike again before year-end, cents higher at \$86.44 a barrel at 0335 GMT, while U.S. West halting the recent rise in Treasury yields. private payrolls grew by 89,000 in September, a sharp decline from the see more...

Gold down 8th day in row as dollar, yields rally again before USD/JPY recovers a few pips from daily low, finds some support near 148.00 mark

> following the previous day's modest uptick and drops closer to the 148.00 mark during the Asian session on Thursday. This marks the second day of a negative move in see more...

Oil up after OPEC+ maintains output cuts but shaky demand caps Stock Market Today: Dow snaps losing streak as Treasury yield EUR/USD extends gains near 1.0520, focus on US Jobless Claims

EUR/USD continues on the gains registered in the previous session, trading higher around 1.0520 during the Asian trading session on Thursday. The pair encountered challenges amid market caution regarding the interest rate trajectory of the US Federal Reserve (Fed). Furthermore, the upbeat Eurozone's HCOB Purchase Manufacturing Index. see more...

GBP/USD Price Analysis: Remains flat above 1.2150, eyes on US Jobless Claims

The GBP/USD pair remains flat above the mid-1.2100s during the Asian session on Thursday. In the absence of the top-tier economic data from the UK docket, the major pair remains at the mercy of the US Dollar see more...

^{*} The risk meter is the graphical representation of the probability of the success of the trading signal.

ECONOMIC CALENDAR

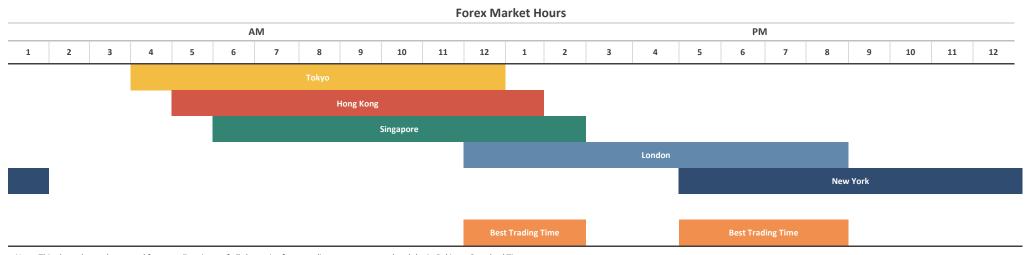


Event	Dates	Time	Currency	Importance	Actual	Forecast	Previous
ISM Manufacturing PMI (Sep)	02-Oct-23	7:00 PM	USD	High Volatility	49.0	47.7	47.6
ISM Manufacturing Prices (Sep)	02-Oct-23	7:00 PM	USD	High Volatility	43.8	48.6	48.4
Fed Chair Powell Speaks	02-Oct-23	8:00 PM	USD	High Volatility			
JOLTs Job Openings (Aug)	03-Oct-23	7:00 PM	USD	High Volatility	9.610	8.830M	8.827M
ADP Nonfarm Employment Change (Sep)	04-Oct-23	5:15 PM	USD	High Volatility	89K	160K	177K
S&P Global Services PMI (Sep)	04-Oct-23	6:45 PM	USD	High Volatility	50.1	50.2	50.5
ISM Non-Manufacturing PMI (Sep)	04-Oct-23	7:00 PM	USD	High Volatility	53.6	53.6	54.5
ISM Non-Manufacturing Prices (Sep)	04-Oct-23	7:00 PM	USD	High Volatility	58.9		58.9
Crude Oil Inventories	04-Oct-23	7:30 PM	USD	High Volatility	-2.224M		-2.170M
Initial Jobless Claims	05-Oct-23	5:30 PM	USD	High Volatility		210K	204K
Average Hourly Earnings (MoM) (Sep)	06-Oct-23	5:30 PM	USD	High Volatility		0.30%	0.20%
Nonfarm Payrolls (Sep)	06-Oct-23	5:30 PM	USD	High Volatility		163K	187K
Unemployment Rate (Sep)	06-Oct-23	5:30 PM	USD	High Volatility		3.70%	3.80%

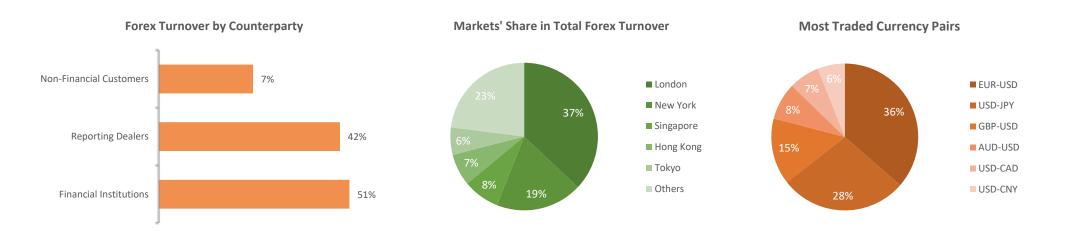
Source: Investing.com

FOREX MARKETS' STATISTICS





Note: This chart shows the normal forex trading times of all the major forex trading centers across the globe in Pakistan Standard Time.



Sources: ACPL Research, Forexmarkethours, Dailyfx, Ig

DISCLAIMER

This report has been prepared by Abbasi and Company (Private) Limited and is provided for information purposes only. Abbasi and Company (Private) Limited (ACPL) is engaged in brokerage business of commodities futures in Pakistan and to provide the trading/ execution facility on Pakistan Mercantile Exchange (PMEX). There is risk of loss in trading in derivatives (futures). The author, directors and other employees of Abbasi and Company (Private) Limited and its affiliates cannot be held responsible for any loss in trading. Futures; futures on margin carries a high level of risk and may not be suitable for all investors. The high degree of leverage can work against the investor/ traders. Before deciding to invest in Commodity derivatives, you should carefully consider your investment objectives, level of experience, and risk appetite. The possibility exists that you could sustain a loss of some or all of your initial investment and therefore you should not invest money that you cannot afford to lose. You should be aware of all the risks associated with futures trading in commodities and other financial products. We take no responsibility for any loss made in investment on any instruments through us. In any event Abbasi and Company (Private) Limited, its affiliates, agents will not be liable to anyone for any loss made or action taken for investment/ trading. Abbasi and Company (Private) Limited, its affiliates, directors and employees cannot be held responsible for any loss in trading due to any problem in connectivity; failure of system; technical problem in the software or any other reason whatever.

All the reports/ recommendations/ trading calls/ opinions are advisory in nature and contains the opinions of the author, which are not to be construed as investment advices. The author, directors and other employees of Abbasi and Company (Private) Limited and its affiliates cannot be held responsible for the accuracy of the information presented herein or for the results of the positions taken based on the opinion

Derivatives trading involve substantial risk. The valuation of the underlying may fluctuate, and as a result, clients may lose their entire original investment. In no event should the content of this research report be construed as an express or an implied promise, guarantee or implication by, or from, Abbasi and Company (Private) Limited that you will profit or that losses can, or will be, limited in any manner whatsoever. Past results are no indication of future performance. The information provided in this report is intended solely for informative purposes and is obtained from sources believed to be reliable. Information is in no way guaranteed. No guarantee of any kind is implied or possible where projections of future conditions are attempted. Investments in securities market are subject to market risks, read all the related documents carefully before investing.

All rights reserved by Abbasi and Company (Private) Limited. This report or any portion hereof may not be reproduced, distributed, or published by any person for any purpose whatsoever. Nor can it be sent to a third party without prior consent of Abbasi and Company (Private) Limited. Action could be taken for unauthorized reproduction, distribution, or publication.

The research analyst, primarily involved in the preparation of this report, certifies that (1) the views expressed in this report accurately reflect his/her personal views about the subject commodity/index /currency pair and (2) no part of his/her compensation was, is or will be directly or indirectly related to the specific recommendations or views expressed in this report.

DISCLOSURE

Following exchange rates are used to convert investment and profit values:

- USD/PKR: 284.5
- JPY/PKR: 1.91

To arrive at our Target Price, Abbasi & Company (Private) Limited uses following methods:

- Technical Analysis
- Fundamental Analysis

Furthermore, profit and returns are inclusive of all expenses including PMEX Fee, ACPL Fee & Sales Tax

RESEARCH DISSEMINATION POLICY

Abbasi & Company (Private) Limited endeavors to make all reasonable efforts to disseminate research to all eligible clients in a timely manner through either physical or electronic distribution such as email, fax mail etc. Nevertheless, all clients may not receive the material at the same time.

PREPARED BY

Haroon Abdul Razzaq Phone: (+92) 42 38302028 Ext: 116

Email: haroon@abbasiandcompany.com

RESEARCH DEPARTMENT

6 - Shadman, Lahore Phone: (+92) 42 38302028; Ext: 116, 117 Email: research@abbasiandcompany.com web: www.abbasiandcompany.com

HEAD OFFICE

6 - Shadman, Lahore Phone: (+92) 42 38302028 Email: support@abbasiandcompany.com web: www.abbasiandcompany.com